Lab 8

Two Goals

- Implement a simple traceroute
 - Get familiar with creating packets
- Analyze traffic after an incident

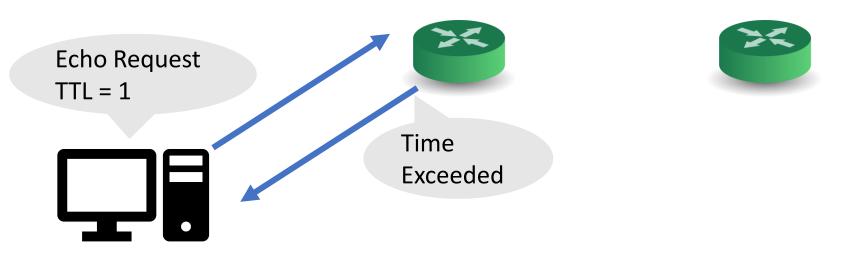
./traceroute <IP_ADDRESS>

Need to set both IP and ICMP headers

- Main IP fields
 - Dst IP address
 - TTL
- Main ICMP types:
 - Request
 - Reply
 - Time Exceeded

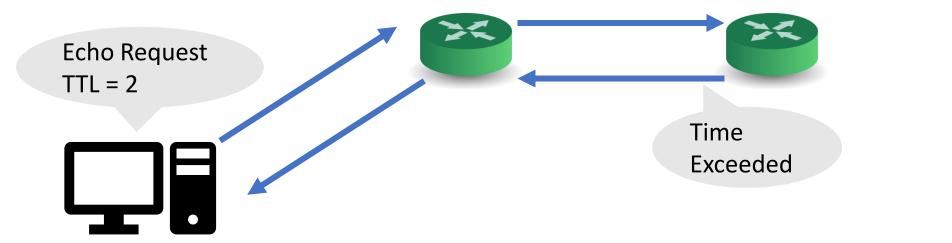
		Internet C	ontrol Message Pro	tocol (ICMP)	
Offsets	Octet	0	1	2	3
Octet	Bit	0–7	8–15	16-23	24-31
0	0	Туре	Code	Checksum	
4+	32+	Variable			

Build a path of routers from source to destination. How?



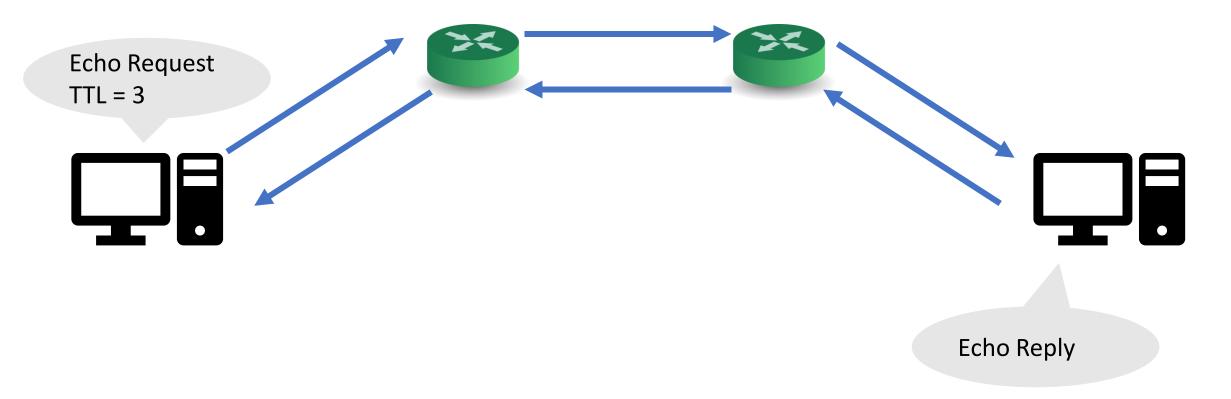


Build a path of routers from source to destination. How?





Build a path of routers from source to destination. How?



scapy APIs

- Rich library (useful for spoofing, analysis, tooling, etc.)
- The scapy.all module:
- Functions:
 - sr: send and receive multiple pkts
 - sr1: send pkts and receive the first one!
- Classes:
 - IP and ICMP: corresponding protocol headers
- Basic library usage:

https://scapy.readthedocs.io/en/latest/usage.html

scapy APIs: Example

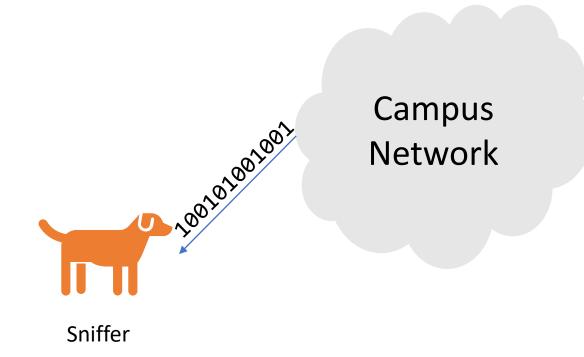
```
from scapy.all import IP, TCP, sr1
# Alternative: from scapy.all import *
# May collide with your classes/functions

pkt = IP(dst='1.1.1.1')/TCP(dport=80)/'PAYLOAD'
rep = sr1(pkt)
rep.summary()
```

- 1. Construct a TCP packet:
 - IP and TCP headers
 - Payload
- 2. Send the packet using sr1()
- 3. Print a summary of the reply packet (if any)

Traffic Analysis

- A given harassment scenario
- You need to:
 - analyze the traffic
 - find the harasser
 - provide enough evidence



Questions?